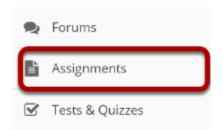
# How do I edit an existing assignment?

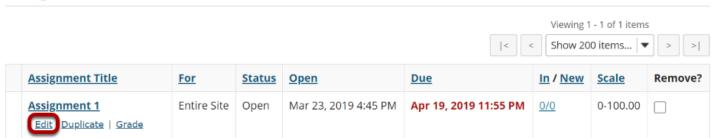
### Go to Assignments.



Select the **Assignments** tool from the Tool Menu of your site.

### Select the Edit link for the assignment you want to edit.

#### **Assignments**

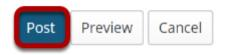


## Make your changes to the assignment.



The assignment settings window will appear. Make any necessary changes. For more information on assignment settings, see <a href="How do I add an assignment?">How do I add an assignment?</a>

### **Click Post.**



Click **Post** to save your changes.